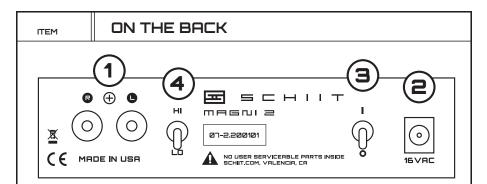
ITEM	OWNER'S MANUAL			
FOR	MAGNI 2			
DESCRIPTION	FULLY DISCRETE, HIGH POWER HEADPHONE AMPLIFIER			
MODEL NO	SCH-Ø7-2	REV B	RANDOM NUMBE	R 36FØ3A124Ø
NOTES	IN NORSE MYTHOLOGY, MAGNI WAS ONE OF THOR'S SONS. MODI WAS THE OTHER. THAT'S WHY THEY GO TOGETHER. OR THEY CAN BE SEPARATE. NO FUNNY FAMILY STUFF GOING ON HERE. IN ANY CASE, MAGNI IS A GREAT HEADPHONE AMP. IT'S PERFECT FOR PRETTY MUCH ANY HEADPHONE. AND IT'S THE ONLY HEADPHONE AMP YOU'LL PROBABLY EVER NEED.			
E		нι	ιŦ	AUDIO COMPONENTS

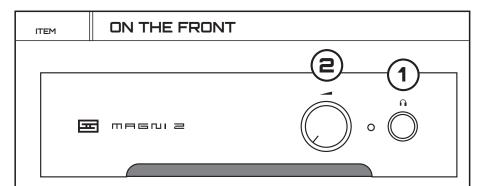


1 Connect your source to the Magni 2's RCA jacks, labeled "L" and "R" with high-quality RCA cables. Alternately, you can use crappy cables if you really want to.

2 Connect the supplied wall-wart cable to the jack labeled "16VAC." Do not use any other wall-wart, no matter how cryo-treated and molecularly aligned it may be. Most wall-warts are DC, and will not work with Magni 2.

**3** Turn on the switch. The protection relay will mute Magni 2's output for 8-10 seconds, then it will engage with a click.

4 Select HI or LO gain, depending on your headphones. IEMs and earbud style headphones will probably need LO gain. If you don't have enough volume control range, use LO gain.



1 Connect your headphones to the headphone jack, marked with a headphone icon. For smaller headphone plugs, you may need a 1/8" to 1/4" adapter (not supplied.)

2 Control volume with the single knob on the front. It should be obvious which one it is. We recommend you stop increasing volume before your headphones explode. Remember, Magni 2 puts out 1.2W into 32 ohms-it's pretty powerful for its size!

3 And that's it! Enjoy your music!

## WHAT'S IN THE BOX

(1) Magni 2

(1) Wall-Wart (very nice!)

(4) Stick-on feet (see above!)

(0) RCA Cables

(0) Headphone adapters

(0) Aluminum parts

(0) Sexy handcrafted chassis

(0) Free unlimited downloads

(0) Battery packs (103) Total components (1) Robotic assembly (1) Human test

Application for Council Directives 72/23/EEC Conformity declared for EN60065. EN50082-1

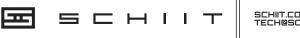
## 2-YEAR LIMITED WARRANTY

Schiit Audio warrants to the original purchaser that this product shall be free from defects in material and workmanship for two (2) years from the date of purchase. If a defect covered by this warranty occurs during this period, Schiit Audio will repair the defective product, free of charge. Date of purchase will be based on customer receipts, otherwise date of manufacturing will be used.

If you believe you need warranty service, contact us first. Schiit Audio products sent back to us without a Return Authorization (RA) will be returned to the sender without repair. To contact us and obtain an RA, email tech@schiit.com.

Warranty Limitations. This warranty shall not apply if a product: (a) is modified or tampered with; (b) is damaged by negligence, accident, unreasonably use, or other causes unrelated to defective materials or workmanship, or (c) has had the serial number altered or removed.

Any implied warranties, including warranties of merchantability and fitness for a particular purpose, are hereby limited in duration to the warranty period of 2 years. In no event shall Schiit Audio be liable for consequential or incidental damages resulting from the breach of any implied or expressed warranties. Some state do not allow these limitations, so they may not apply to you. You may also have other rights which vary from state to state or province to province.



SCHIIT.COM TECH@SCHIIT.COM